Woodside Academy



Progress score in reading, writing and maths

This page shows final results data for pupils who completed key stage 2 in the summer of 2024. These figures were published in April 2025.

School performance data should be considered alongside a range of other information about the school, which could include looking at school websites, reading Ofsted reports, and speaking to the school directly. Conclusions should not be drawn on a single piece of data alone.

Pupils included in this performance data will have experienced some disruption due to Covid-19 earlier in their schooling, which will have affected individual pupils and schools differently.

Progress score in reading, writing and maths

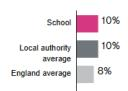
We are not able to calculate KS1-KS2 progress scores for academic years 2023/24 and 2024/25. This is because there is no KS1 baseline available to calculate primary progress measures for these years due to Covid-19 disruption. We are also unable to show results broken down by prior attainment. For more information see the KS2 technical guidance. You can also view historic 2022/23 progress measures on the Progress measures for the 2022 to 2023 academic year page.

Attainment measures show how pupils have performed in tests and assessments but do not take pupils' starting points into account.

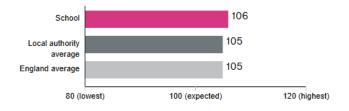
Pupils meeting expected standard in reading, writing and maths ?



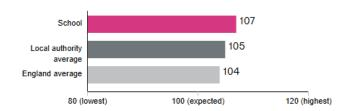
Pupils achieving at a higher standard in reading, writing and maths ?



Average score in reading ?



Average score in maths ?



	School	Thurrock	England
Grammar, punctuation, spelling at the expected standard	81%	75%	72%
Grammar, punctuation, spelling at the higher standard	34%	35%	32%